2



# Session outline

- RDSP & Eligibility
- Disability Tax Credit
- Opening an RDSP
- The Bond
- The Grant

2

- Withdrawals
- Contact Information

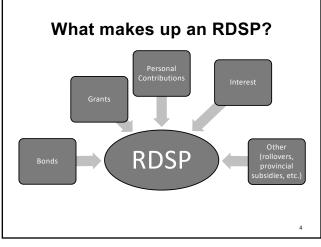
1

# What is a registered disability savings plan (RDSP)?

A long-term savings plan to help Canadians with disabilities and their families save for the future.

When you have an RDSP you may be eligible for both **bonds** and **grants** to help your savings grow faster.

The beneficiary (the person who will benefit from the RDSP) chooses what to use the money from the RDSP for.



4

3

# What are the requirements to open an RDSP?

Individuals must:

- have a long-term disability;
- be eligible for the Disability Tax Credit;
- be under 59 years (if 59 years old, the RDSP must be opened before the end of the calendar year in which the beneficiary turns 59);
- are Canadian residents with a social insurance number (SIN).

### What is the disability tax credit?

The Disability Tax Credit (DTC) is a non-refundable tax credit that helps people with a disability, or those that support them reduce the amount of income tax they may have to pay.

A non-refundable tax credit means that it may reduce the amount of tax payable to zero.

Any unused portion of the amount may be transferred to a spouse or common-law partner, or another supporting person.

5

# Are you eligible?

To be eligible a person must meet the following three criteria:

- Must have a severe impairment in physical or mental functions.
- The impairment must be prolonged, meaning, it must have lasted or is expected to last, for a continuous period of at least 12 months.
- Must be restricted at least 90% of the time.

Eligibility is not based on the medical condition itself, but rather on the effects that the impairment has on a person.

# Completing Form T2201 DTC Certificate

#### Step 1

Fill out Part A of the Form T2201 with your personal information.

#### Step 2

Ask your qualified practitioner to fill out and certify Part B of Form T2201.

#### Step 3

Once Form T2201 has been completed, keep a photocopy. Send the original certified and signed form to the disability tax credit unit at your tax centre.

**Note:** The CRA reviews its forms and publications every year. The latest version is always on the CRA website at <u>www.cra.gc.ca</u>.

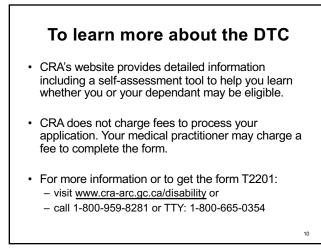
5

6

## Who can fill out the DTC form?

Category	Qualified Practitioner			
Vision	Vision Medical Doctor or optometrist			
Speaking	Medical doctor or speech-language pathologist			
Hearing	Medical doctor or audiologist			
Walking	Medical doctor, occupational therapist, or physiotherapist (physiotherapi can certify only for 2005 and later years)			
Elimination (bowel or bladder functions)	Medical doctor			
Feeding	Medical doctor or occupational therapist			
Dressing	Medical doctor or occupational therapist			
Performing the mental functions necessary for everyday life	Medical doctor or psychologist			
Life-sustaining therapy	Medical doctor			
Medical doctor or occupational therapist (occupational therapist can certify for walking, feeding and dressing)         In two or more basic activities of daily living, including vision (appli 2005 and later years)				

9



10

# How to open an RDSP?

#### Step 1: IDENTIFY THE BENEFICIARY:

- Person who will receive the money in the future.
- Can only have one RDSP at a time.

#### Step 2: IDENTIFY THE PLAN HOLDER:

- Person or organization who opens and manages the RDSP.

#### Plan Holder - if beneficiary is over the age of majority

- The holder is generally the beneficiary.
   In certain circumstances, a parent, a guardian, legal representative or public department may be eligible to become the holder.
- In cases where there are concerns about the ability to enter into a contract and the person does not have a legal capacity, Qualifying Family Members i.e. beneficiary's spouse, common-law partner or parent can become the plan holder. This measure is in place until 2023.
- Plan Holder if beneficiary is under the age of majority Legal parent(s), legal representative or public department.

# **Holder's Responsibilities**

- Select a financial institution
- Sign a contract to open a plan
- Designate a beneficiary and ensure his/her eligibility
- Provide information on the beneficiary and the holder
- Complete an application for bond and grant
- Make contributions
- Track RDSP activities
- Request withdrawals (payments) for the beneficiary
- Request transfer
- Authorize rollover of proceeds to an RDSP

12

11

14

# What is the Bond?

- Money that the Government of Canada will deposit into the RDSP of low to modest income Canadians who are between the ages of 0-49.
- No contributions are necessary but an RDSP must be opened.
- For those who qualify for this bond, the Government will put up to \$1,000 per year into their RDSP, up to \$20,000 over the lifetime of the beneficiary.
- Bond applications must be received by December 31 of the year in which the beneficiary turns 49.

13

#### The bond amount Beneficiary's Family Income – 2018 (for 2020) "Phase out income" Annual amount of Bond Jane, a beneficiary, has a family income of "Phase out income": \$1,000 \$24,910. \$0 - \$31,711 "First Threshold": \$1,000 reduced on a The Government More than \$31,711 and less than \$48,535 pro-rated basis puts \$1,000 of bond money into Jane's \$48,535 or more OR no None RDSP. income taxes filed

14

13

# What is the Grant?

- A matching grant that the Government of Canada will deposit when you contribute to an RDSP to help save for the future.
- The amount of the grant depends on the amount contributed and the beneficiary's family income.
- The beneficiary must be between the ages of 0 to 49 to get the grant.
- To receive grants, contributions must be made by December 31 of the year in which the beneficiary turns 49.
- The lifetime grant limit is \$70,000 per beneficiary.
- Anyone with written permission from the "plan holder" may contribute to the RDSP.

	Th	e grai	nt am	ount	t
Beneficiary Family Income 2018 ( for 2020)	Personal Contribution	Grant Amount	Maximum Grant	Total (Personal Contribution + Grant)	Jane's mother contributes \$1,500 into Jane's RDSP.
\$0 – \$97,069	On the first \$ 500 contributed	\$3 for every \$1 contributed	\$1,500	\$2,000	The Government puts \$3,500 of grant money into Jane's RDSP. \$3 x \$500= \$1,500
	On the next \$1,000 contributed	\$2 for every \$1 contributed	\$2,000	\$3,000	→ \$2 x \$1,000= \$1,000 → \$2 x \$1,000= \$2,000 Jane's RDSP now has \$1,000 in
More than \$97,069 or no income taxes filed	On the first \$1,000 contributed	\$1 for every \$1 contributed	\$ 1,000	\$2,000	bonds and \$3,500 in grants.
laxes filed					16

16

15

# Building long-term savings with bonds and grants

Jane, the beneficiary, has a family income of 24,910 and opens an RDSP.

- The Government puts \$1,000 of bond money into her RDSP.

Jane's mother contributes \$1,500 into Jane's RDSP.

- The Government puts \$3,500 of grant money into her RDSP.

That's \$6,000 in Jane's RDSP right now!

17

# Does the RDSP impact other benefits?

Federal	Provincial		
Benefits	Benefits		
<ul> <li>RDSP does not affect your eligibility for federal benefits such as:</li> <li>Canada Child Tax Benefit</li> <li>Goods and Services Tax Credit</li> <li>Old Age Security</li> <li>Employment Insurance Benefits</li> </ul>	All provinces and territories have announced a partial or full exemption of RDSP income and assets for the purposes of assessing eligibility for programs and services. In the province of Ontario , the RDSP is exempt as both income and an asset with respect to ODSP		

18

17

# Can I get money that I missed out on?

• Yes. You can go back as far as 10 years to claim past entitlements or the year that you satisfied the eligibility criteria – whichever is later.

## Example of catching up

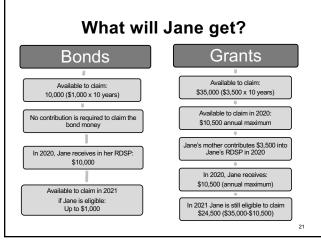
- Jane is 30 years old and just learned about the RDSP.
- She has been DTC eligible since 2008.
- Her income is below \$31,711.
- She opens a plan in 2020.

Jane can claim bonds and grants for **2020** and the years she missed out on in **2019**, **2018**, **2017**, **2016**, **2015**, **2014**, **2013**, **2012** and **2011**. That's 10 years worth of benefits.

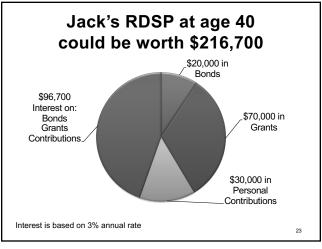
20

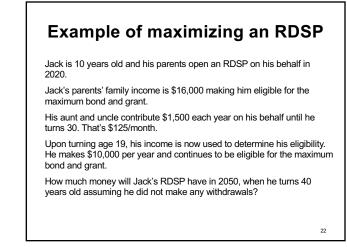
20

19

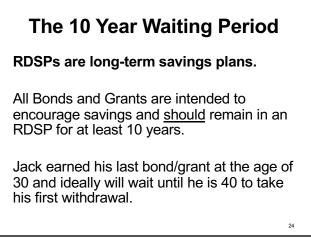








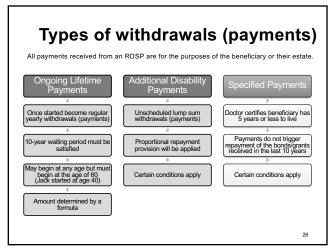




## What if you need money before the 10 year waiting period?

- You must repay \$3 to the Government of Canada for every \$1 that is withdrawn, up to the total amount of bonds and grants.
- What will happen if Jack has a financial crisis and requires \$1,000 to repay a personal debt before all bonds and grants were left in the account for 10 years?
- Answer: Jack would need to repay **\$3,000**. Three times his withdrawal of \$1,000.

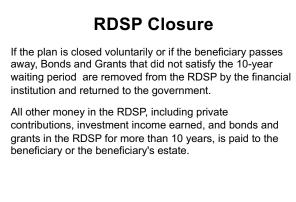
25



26

25

# How is the RDSP taxed? All withdrawals (payments) from an RDSP are considered to be made up of three parts: Personal contributions (never taxed) Interest (taxable) Bonds & Grants (taxable) You will only have to pay taxes on the taxable portion of the amount withdrawn. Taxes will be held at source starting in 2014. Jack would be taxed only on the taxable portion of his \$1,000 withdrawal.



28

27

# Loss of DTC – NEW 2019

If the beneficiary loses their Disability Tax Credit eligibility, all money in the RDSP, **including private contributions**, **investment income and all Bonds and Grants** are paid to the beneficiary.

The 10 year rule does not apply.

Also new in 2019 - RDSP have creditor protection

29

# **Rolling over RRSPs & RESPs**

#### **Rollover of Retirement Savings Plans**

 Rollover of deceased individual's retirement savings proceeds (RRSP, RRIF, RPP) can be transferred to a financially dependent child or grandchild's RDSP tax-free.

#### **Rollover of an RESP**

 Registered education savings plan's proceeds to an RDSP tax-free as long as the beneficiary is common to both plans.

30

PooranLaw

www.p4p.ca

32

www.pooranlaw.com

Partners for Planning

w.planningnetwork.ca

Webcasts, Videos,

Action Guides + the RDSP calculator

29

# 9 Steps to opening an RDSP

- Identify the plan holder(s)
- Apply for a Social Insurance Number for the beneficiary and plan holder
- □ Apply for the Disability Tax Credit
- □ Apply for the Canada Child Tax Benefit if the beneficiary is under 18
- $\hfill\square$  Ensure income tax information is up to date
- Contact a financial organization
- Open your RDSP and complete application forms
- □ Ask for the bond and/or invest your money to get grants
- Update Wills

31

 
 Contact information

 Name of your Organization
 Employment and Social Development Canada
 Canada Revenue Agency

Bonds and Grants

Call: 1-866-204-0357

TTY: 1-866-260-7723

Email: rdsp-reei@hrsdc-rhdcc.gc.ca

www.hrsdc.gc.ca/disabilitysavings

RDSPs, eligibility, DTC, withdrawals

Call: 1-800-959-8281 TTY: 1-800-665-0354 <u>www.cra.gc.ca/rdsp</u>

2

# Disclaimer

The information provided in this presentation is not legal or financial advice. P4P provides such information for general information purposes only. While we attempt to convey current and accurate information, we make no representations or warranties of any kind, express or implied, about the completeness, currency, accuracy, reliability, suitability or availability of the information. Any reliance you place on such information is therefore strictly at your own risk.

33